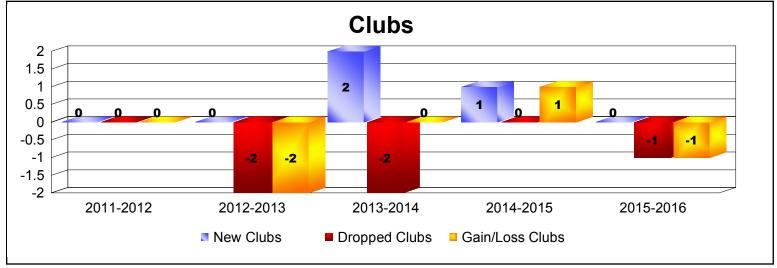
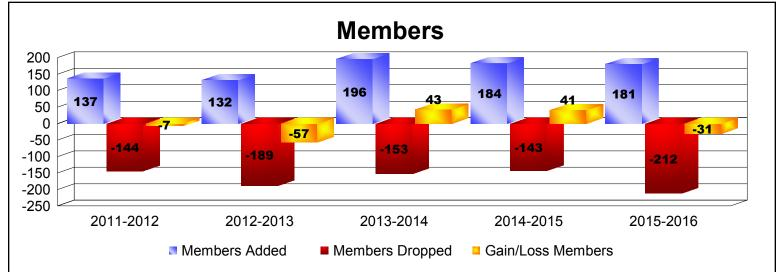
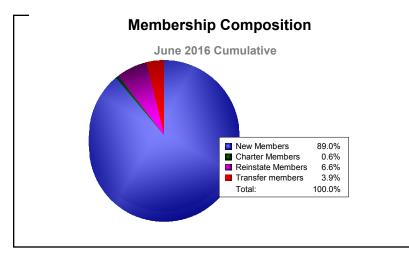
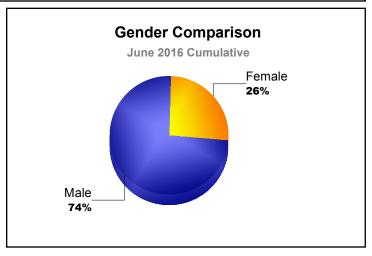
District 4 A3 As of June 2016 Cumulative

Year	New Clubs	Dropped Clubs	Gain/ Loss Clubs	New Members	Charter Members	Reinstate Members	Transfer Members	Total Member Added	Total Members Dropped	Gain/ Loss Members
2011-2012	0	0	0	122	0	9	6	137	-144	-7
2012-2013	0	-2	-2	120	1	5	6	132	-189	-57
2013-2014	2	-2	0	133	48	6	9	196	-153	43
2014-2015	1	0	1	149	23	5	7	184	-143	41
2015-2016	0	-1	-1	161	1	12	7	181	-212	-31
Average	1	-1	0	137	15	7	7	166	-168	-2









MBR0065 Page 1 of 1 9/15/2016 10:41:02AM